

ELENTS Great design is elemental. So is BDI's collection of storage and media consoles: Elements. Created with a unique laser-cutting process, door panels have sections selectively removed leaving intricate eye-catching patterns. Backed with perforated metal, the doors provide an open appearance, while keeping contents concealed.

ELEMENTS

DESIGN* AL GLASS, JASON GUIDRY, AND LOUIS A. LARA

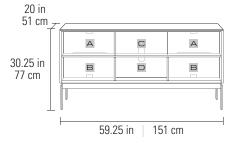
8777 TRIPLE-WIDTH STORAGE + MEDIA CABINET

- Three-compartment wide cabinet with choice of three laser-cut door patterns
- Unique upper compartment includes a passthrough to accommodate a soundbar speaker

in in

User specifies door pattern, base type and finish

Recommended TV Size Arena TV Mount Compatibility	up to 70" 9970
Dimensions (with Console Base)	30.25H x 59.25 x 20 77H x 151 x 51 cm
Dimensions (with Media Base)	28.75H x 59.25 x 20 73H x 151 x 51 cm
Component Capacity	6–9
Top Shelf Capacity	150 lbs 68 kg
Weight (with Console Base)	153 lbs 69 kg
Weight (with Media Base)	204 lbs 93 kg



Console Base (without doors)

A Upper Side Compartments

Dimensions	-	8H x 20.5F
Shelf Capacity		50 lb:

8H x 19 x 18.5 in 20.5H x 48 x 47 cm 50 lbs | 23 kg

B Lower Side Compartments

Dimensions	9H x 19 x 18.5 in 23H x 48 x 47 cm
Shelf Capacity	100 lbs 45 kg

C Upper Center Compartment

Dimensions	8H x 18 x 16 in
	20.5H x 46 x 40 cm
Shelf Capacity	50 lbs 23 kg

D Lower Center Compartment

Dimensions

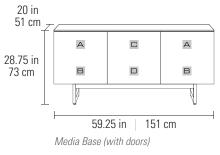
9H x 18	x 16 in
23H x 46	6 x 40 cm
100 lbs	45 kg



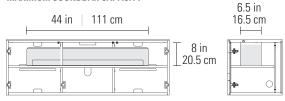
8777–Wheat Doors–Console Base–Charcoal Stained Ash 8777–WH–CO–CRL



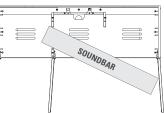
8777–Ricochet Doors–Media Base–Charcoal Stained Ash 8777–RC–ME–CRL



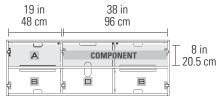
MAXIMUM SOUNDBAR CAPACITY

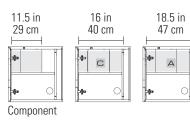


TOP VIEW



TOP SHELF COMPONENT





8779 QUAD-WIDTH STORAGE + MEDIA CABINET

Four-compartment wide cabinet with choice of three laser-cut door patterns

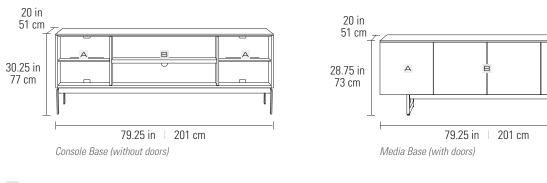
- Doors provide remote control access and ventilation for concealed components and speakers
- User specifies door pattern, base type and finish

Recommended TV Size	up to 85"
Arena TV Mount Compatibility	9970
Dimensions (with Console Base)	30.25H x 79.25 x 20 in 77H x 201 x 51 cm
Dimensions (with Media Base)	28.75H x 79.25 x 20 in 73H x 201 x 51 cm
Component Capacity	8–12
Number of Adjustable Shelves	3
Adjustable Shelf Increments	1.25 in 32 mm; 7 positions
Top Shelf Capacity	150 lbs 68 kg
Weight (with Console Base)	179 lbs 82 kg
Weight (with Media Base)	158 lbs 72 kg



А

Ø



A Side Compartments

Dimensions18Adjustable Shelf Capacity50Bottom Shelf Capacity10

18.25H x 19 x 18.25 in | 46H x 48 x 46 cm 50 lbs | 23 kg 100 lbs | 45 kg

B Center Compartment

Dimensions Adjustable Shelf Capacity Bottom Shelf Capacity



8779–Ricochet Doors–Console Base–Natural Walnut 8779–RC–CO–WL



8779–Tempo Doors–Media Base–Charcoal Stained Ash 8779–TM–ME–CRL



Elements Console 8779–Tempo Doors–Console Base–Natural Walnut 8779–TM–CO–WL



ELEMENTS' doors are manufactured through a unique laser-cutting process in which computer-guided lasers allow creation of precise and intricate patterns. A process rarely seen on wood, the laser sears the wood panel as it cuts, protecting the wood and creating compelling dimension to the negative space.

Doors feature touch-latches and are backed with perforated metal, concealing contents while providing audio components with ventilation and remote control access.

*DOOR DESIGN BY: AI Glass (Ricochet), AI Glass & Louis A. Lara (Tempo), and Jason Guidry (Wheat)

FEATURES

- Acoustically-Friendly Doors
- Adjustable Shelves (model 8779)
- Arena TV Mount Compatible
- Flow-Through Ventilation
- Hidden Wheels and Levelers (Media Base)
- Integrated Cable Management
- Remote-Friendly Doors
- Removable Back Panels
- TV Safety Strap

ELEMENTS

With a total of 24 possible configurations, there is no need to feel daunted when ordering from the Elements collection. Model numbers are determined through four simple steps:

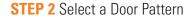
STEP 1 Select a Cabinet Size



8777 TRIPLE-WIDTH



8779 QUAD-WIDTH





RC RICOCHET



TM TEMPO



WH WHEAT

STEP 3 Select a Base



CO CONSOLE Elegant full-length support with integrated leveler feet.



ME MEDIA Low-profile base with hidden wheels and integrated leveler feet.

STEP 4 Select a Finish



CRL CHARCOAL STAINED ASH



WL NATURAL WALNUT

Given this system, model numbers can be easily assigned based on the desired configuration. Model numbers are identified by foursections separated with hyphens: CABINET–DOORS–BASE–FINISH.







Elements Media Cabinet 8779–Ricochet Doors–Media Base–Charcoal Stained Ash 8779–RC–ME–CRL





Elements Console 8777–Wheat Doors–Console Base–Natural Walnut 8777–WH–CO–WL



For the most up-to-date product specifications, visit www.bdiusa.com. Note: Recommended TV size is based on industry average sizes. See manufacturer's specs to ensure proper fit. BDI's products are protected by U.S. patent, international patent, trade dress and/or copyright laws. "Elements" and BDI are trademarks of Becker Designed Inc. All rights reserved. Refer to current price list or contact BDI for specific model and finish availability. Materials and specifications subject to change without notice. BDI products are packaged with recyclable materials. ©2018, BDI