

SEQUEL® 20 DESKS

DESIGN MATTHEW WEATHERLY

Everyone needs a workspace that is comfortable and inviting, and if it can be beautifully designed and neatly organized all the better. Designed with an emphasis on ergonomics and organization, Sequel Office is full of unique features that integrate technology into the office space while creating a comfortable and organized place to work.



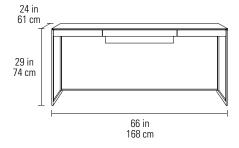
6101 DESK

- Multifunction keyboard drawer with nonslip liner
- Front and back panels tilt or remove for easy access to concealed wiring
- A flip-down ledge serves as the power hub for the desk

 Dimensions
 29H x 66 x 24 in 74H x 168 x 61 cm

 Top Capacity
 200 lbs | 91 kg

 Weight
 135 lbs | 61 kg





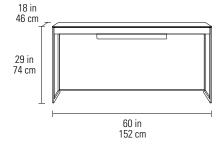
6102 LAPTOP DESK / CONSOLE

- Provides a slimmer workspace, great aside a Sequel storage cabinet
- A flip-down ledge serves as the power hub for the desk
- Optional back panel (6109) available separately

 Dimensions
 29H x 60 x 18 in 74H x 152 x 46 cm

 Top Capacity
 200 lbs | 91 kg

 Weight
 90 lbs | 41 kg





Back panel is included





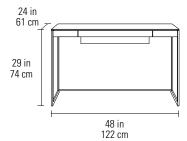
6102 does NOT include a back panel. If desired, optional **6109 Console Back Panel** is available to finish the back of the desk. Panel weight 13 lb | 6 kg



6103 COMPACT DESK

- Multifunction keyboard drawer with nonslip liner
- Front panel tilts for easy access to wiring
- A flip-down ledge serves as the power hub for the desk
- Optional back panel (6108) is available separately

Dimensions	29H x 48 x 24 in
	74H x 122 x 61 cm
Top Capacity	200 lbs 91 kg
Weight	96 lbs 44 kg







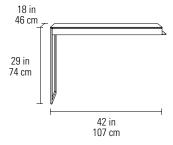
6103 does NOT include a back panel. If desired, optional **6108 Compact Desk Back Panel** is available to finish the back of the desk. Panel weight 10 lb \mid 4.5 kg



6112 RETURN

- Attaches to Sequel Desk 6101 to extend the work surface
- Connect to Cabinets 6114, 6116 & 6117 to create a compact workspace

 $\begin{array}{c} \text{Dimensions} & 29\text{H x } 42\text{ x } 18\text{ in} \\ 74\text{H x } 107\text{ x } 46\text{ cm} \\ \text{Top Capacity} & 200\text{ lbs } \mid 91\text{ kg} \\ \text{Weight} & 42\text{ lbs } \mid 19\text{ kg} \end{array}$








DESKS 6101 & 6103 INCLUDE A MULTIFUNCTION SYSTEM DRAWER



UNIQUE SATIN-ETCHED, BLACK TEMPERED GLASS SURFACE



EASY-ACCESS PANELS AND A POWER MANAGEMENT LEDGE (POWER STRIP NOT INCLUDED)



WIRE MANAGEMENT CHANNELS

STEEL FINISH





WOOD FINISH









SEQUEL OPTIONS

Sequel Office is a versatile system that can be used to create office configurations of practically any size, whether creating a compact bill paying station or a luxurious executive suite. Two steel and three wood finishes provide six finish combinations.

















